

PKM COLLEGE OF EDUCATION

MADAMPAM, KAITHAPRAM P O, KANNUR – 670631
(Govt. Aided Teacher Education Institution affiliated to Kannur University)
Recognized by NCTE, Included under UGC 2(f) & 12B category
Accredited by NAAC with 'A' Grade, (Second cycle -4 point scale)
RUSA 2.0 beneficiary institution

ALUMNI FEEDBACK ON CURRICULUM 2021-22

INTERNAL QUALITY ASSURANCE CELL

PK.M. COLLEGE OF FOR

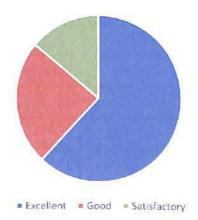
REPORT OF THE FEEDBACKS ON THE SYLLABUS AND ITS TRANSACTION FROM ALUMNI

ACADEMIC YEAR 2021-22

P K M College obtained feedback on the syllabus and its mode of transaction from the students of various streams during the academic year 2021-22. IQAC circulated a questionnaire with 9 questions to collect responses from the Alumni

1. Collaborative effort of the institution in curriculum planning and implementation.

Curriculum planning & implementation	Outcome (Percentage)
Excellent	62%
Good	24%
Satisfactory	14%

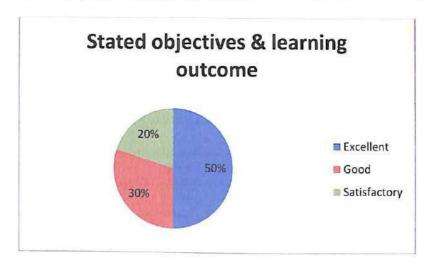


62% of respondents responded that the curriculum planning and implementation is excellent. 24% of respondents responded that the curriculum planning and implementation is good. 14% respondents responded that curriculum planning and implementation is satisfactory.

PRINCIPAL

2. Curriculum attainment of objectives and learning outcome.

Stated objectives and learning Outcome	Percentage	
Excellent	50%	
Good	30%	
Satisfactory	20%	

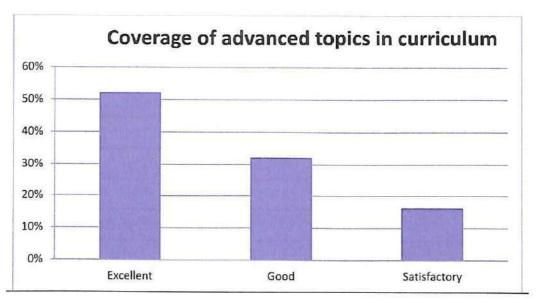


50% of the respondents responded that the curricular attainment of objectives and learning outcomes are excellent. 30% of respondents responded that the curricular attainment of objectives and learning outcomes are good. 20% of respondents responded that the curricular attainment of objectives and learning outcomes are satisfactory.

3. Coverage of advanced topics in curriculum.

Advanced topic in curriculum	Percentage
Excellent	52%
Good	32%
Satisfactory	16%

PRINCIPAL CM. COLLEGE OF E

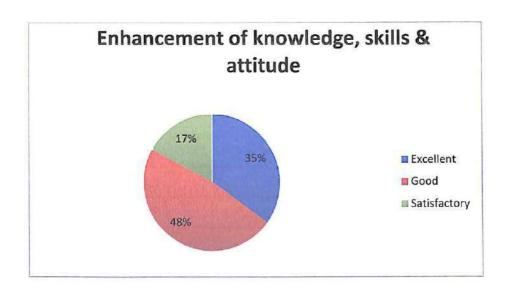


52% of respondents responded that coverage of advanced topics in curriculum is excellent. 32% of respondents responded that coverage of advanced topics in curriculum is good. 16% of respondents responded that it is satisfactory.

Enhancement of knowledge, skills and attitude in curriculum.

Enhancement of knowledge and skills	Percentage
Excellent	35%
Good	48%
Satisfactory	17%

M. COUNTY FOR STORES AND STORES A



35% of respondents responded that there is an excellent enhancement of knowledge, skills, and attitude. 48% of respondents responded that there is a good enhancement of knowledge, skills, and attitude. 17% of respondents says that there is a satisfactory enhancement of knowledge, skills and attitude.

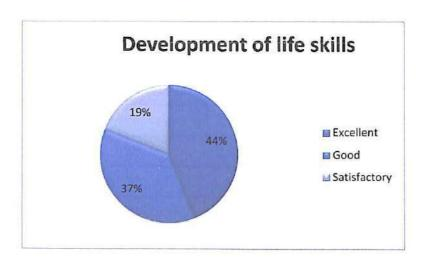
5. Effectiveness in developing life skills.

Development of life skills	Percentage
Excellent	44%
Good	37%
Satisfactory	19%

PRINCIPAL

P.K.M. COLLEGE OF EDUCATION KAITHAPRAM. P. O., MADAMPAM

SREEKANDAPURAM, KANNUR DT.,-670631



44% of respondents responded that there is an excellence in developing life skills. 37% of respondents responded that effectiveness in developing life skills is good. 19% of respondents responded that effectiveness in developing life skills is satisfactory.

6. Curriculum implementation integrates issues relevant to gender ,values, environment and professional ethics.

Curriculum integration	Percentage	
Yes	56%	
No	44%	

Curriculum integration of values

T You is No

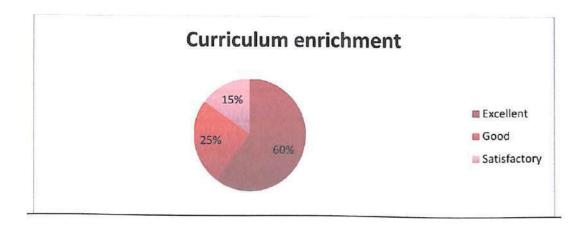
Yes No

AMAD AMPLE DE LOS DELOS DE LOS DE LOS DE LOS DE LOS DE LOS DE LOS DELOS DE LOS DELOS DE LOS DELOS DE LOS DELOS DE

56% of respondents said that curriculum implementation integrates of issues relevant to gender, values, environment and professional ethics. 44% responded that curriculum implementation does not integrate of issues relevant to gender, values, environment and professional ethics.

7. Curriculum enrichment process provides motivation for higher education.

Process of curriculum enrichment	Percentage
Excellent	60%
Good	25%
Satisfactory	15%

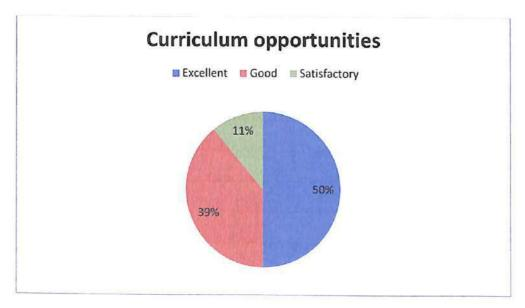


60% of respondents responded that curriculum enrichment process provides excellent motivation for higher education. 25% of respondents responded that curriculum enrichment process provides good motivation for higher education. Only 15% of respondents responded that the curriculum enrichment process provides only satisfactory motivation for higher education.

PRINCIPAL

8. Curriculum provides opportunities for self-study and for interest in research.

Curriculum opportunities	Percentage
Excellent	50%
Good	39%
Satisfactory	11%

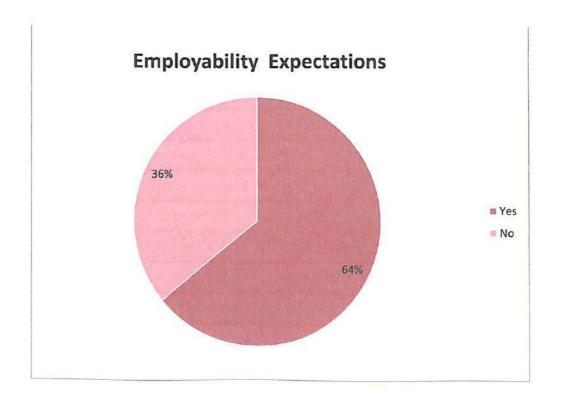


50% of respondents responded that the curriculum provides excellent opportunities for self study and interest in research. 39% of respondents said that curriculum provides only good opportunities for self study and interest in research. 11% of respondents said that curriculum provides only satisfactory opportunities for self study and interest in research.

KANUIUA BTOGGI

9. Curriculum met your employability expectations.

Curriculum empolyability	Percentage	
Yes	64%	
No	36%	



64% of respondents responded that curriculum met their employability expectations. 36% of respondents responded that curriculum not met their employability expectations.

M. COLLEGE OF

FINDINGS

The study aims to attain better curriculum feedback from the alumni members (batch 2021-22). The questionnaire 'Alumni feedback on curriculum' focus on 10 questions which includes 9 multiple choice questions & one descriptive type question. Therefore, the data is collected by questionnaire method or focusing surveyed/ primary data for this study.

- ✓ Collaborative effort of the institution is excellent in curriculum planning and implementation.
- √ 50% of the respondents stated curriculum attainment of objectives and learning outcome is excellent.
- ✓ 52 % of the respondents states that coverage of advanced topics will be excellent and only 16 % respondents states it should be satisfactory.
- ✓ Institution highly enhanced knowledge skills and curriculum.
- ✓ The students achieved several life skills through the institution. The data shows that 44 % of the respondents states that it is very useful and excellent.
- ✓ 56 % of the respondents are agreed to the statement as curriculum implementation integrates issues relevant to gender, values, environment and professional skills.
- √ 60 % of the respondents sense that curriculum enrichment process provided motivation for higher education.
- ✓ 50 % of the respondents states that curriculum provided opportunities for selfstudy and for interest in research
- √ 64 % of the respondents are agreed with the statement as curriculum met your
 employability expectations and 36 % of the students are disagreed with this
 statement.

Overall, this study reveals that the curriculum of PKM College of Education provides vast space to each students for developing their internal and external potential which contribute to create their own identity.

Principal



P. K. M. COLLEGE OF EDUCATION

Govt. Aided Teacher Education Institution (affiliated to Kannur University) Accredited by NAAC with 'A' Grade

ALUMNI FEEDBACK ON CURRICULUM – 2021-22

Name	of the Alumni:
Batch:	
Year o	f pass out:
Option	nal subject:
Mobile	e No:
Email	ID:
Presen	t status:
Instruc	etions:
	Carefully read the questions of the feedback form. Provide honest feedback about your experiences with the curriculum. Please (\checkmark) tick whichever is applicable
1.	Collaborative effort of the Institution in curriculum planning and implementation Excellent \square Good \square Satisfactory \square
2.	Curricular attainment of objectives and learning outcome Excellent Good Satisfactory
3.	Coverage of advanced topics in curriculum Excellent Good Satisfactory

4.	Enhancement of knowledge skills and attitude
	Excellent Good Satisfactory
5.	Effectiveness in developing life skills
	Excellent Good Satisfactory
6.	Curriculum implementation integrates issues relevant to gender, values, environment and professional ethics
	Yes No
7.	Curriculum enrichment process provides motivation for higher education Excellent \square Good \square Satisfactory \square
8.	Curriculum provides opportunities for self-study and for interest in research Excellent \square Good \square Satisfactory \square
9.	Curriculum met your employability expectations Yes □ No □
10.	Any other comments/ suggestions: